# Suprabeam<sup>®</sup>

asuprabeom\* a1

**NEW** 2020

TRUECOLOR - HIGH CRI +90

ROTATING HYPERFOCUS™

INTELLIGENT LIGHT CONTROL





## 160 LUMENS



2 x AAA 50 m







TRUE COLOR.



20° - 70°

#### KEY FEATURES / UNIQUE SELLING POINTS (USP)



TRUE COLOR - HIGH CRI +90

With our new TrueColor Q1 with a LED with High CRI (+90) we bring out the true colors. If color accuracy is vital in your everyday work the TrueColor Q1 will provide you with most natural colors and make your workday alot easier.



ATTACHMENT CLIP

With the Q1 attachment clip and the convenient size the Q1 is perfect for carrying in your pocket. The attachment clip secures the Q1 in your pocket and makes it easy to reach with a quick grasp.



#### ROTATING HYPERFOCUS

The rotating Hyperfocus™ lets you go from flood to spot with a light turn of the lamphead. Control the focus with two fingers and switch quickly from 20 degrees to 70 degrees.



#### **TOUCH SWITCH**

The endcap metal button is a switch with a task function, allowing you to step through the light modes without activating the lamp constantly. The different light functions are provided by our Intelligent Light Control circuit.



#### INTELLIGENT LIGHT CONTROL

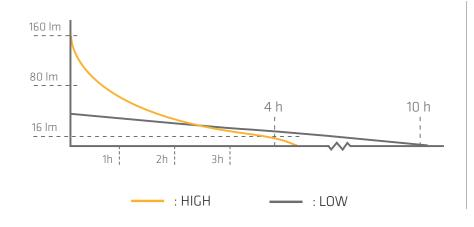
The advanced electronic micro controller offers switching between high and low light power by a simple switch operation. In addition, it controls the light output for an optimized battery lifetime.

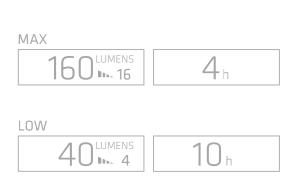


**WATER RESISTANT - IPX4** 

The Q1 is rated IPX4, which means it is water resistant. Use the Q1 in all weather conditions without having to worry about your light.

#### LIGHT CURVE AND RUNTIMES





#### WHAT'S IN THE BOX

#### DIMENSIONS













#### PACKAGING







**PACKAGING** 

**REUSABLE LABEL** 

**PRESENTATION** 

8513 1000	
Presentation tube	
1 pcs, height/diameter, 15.8 x 6.5 cm / 144 g	
72 pcs, 40 x 41 x 36.5 cm / 9.1 kg	
501.4005	
5704049907966	

### SPECIFICATIONS

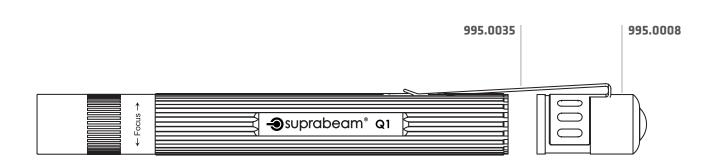
LED / Focus configuration:	1 CREE Power Chip / Rotating Hyperfocus™	
Case Material / Surface Treatment:	Prime Aluminium quality 6061, anodized	
Case Color:	Anthracite Dark Grey	
Switch at rear:	Quality Tested Metal Switch With Touch Function	
Dimensions:	L: 141.5mm, ø: 15mm	
Weight incl. battery:	56g	
Ingress Protection Rating:	Splash Waterproof IPx4	
Temperature (Operation):	-20°C to +50°C	

#### ELECTRONICS

Built in Controller:	Yes, 2-step controller by press or touch	
Standard Power Source:	2 x AAA Alkaline	
Compatible with rechargeable cells:	Yes, with AAA NiMh 1.2V	
Beam / Distance:	Variable from Spot to Floodlight / 50 Meters	
Luminous Flux:	High: 160 lm / Low: 40 lm	
Lighting Time:	High: 4 h. / Low: 10 h	
Accessories included:	Attachment Clip	

#### **SPAREPARTS**

PRODUCT	DESCRIPTION	PARTNUMBER	EAN CODE
	Switch complete for SUPRABEAM Q1	995.0008	5704049900271
	Pocket clip for Q1	995.0035	5704049900981



Distributor's Stamp:

Suprabeam is manufactured by the Steiner Group and distributed worldwide by:

Steiner A/S Dyssen 3 DK-8200 Aarhus N, Denmark

Phone: +45 87 525 212 **www.suprabeam.com** info@suprabeam.com